
# ■ Trello

# The 10 most popular Trello integrations for hybrid teams



#### Introduction

If you're reading this resource, there's a good chance your company – like many other businesses in 2023 – chose to adopt a hybrid work model. Now that you've made that decision, it's time for the hard part – figuring out how to best manage employees scattered across the globe. You'll need collaborative work processes that support both in-office and remote.

In WeWork and Workplace Intelligence's study,

"The Future of Work is Hybrid," more than a third of the

C-suite executives surveyed report that managing
employees can be challenging in a hybrid work model.

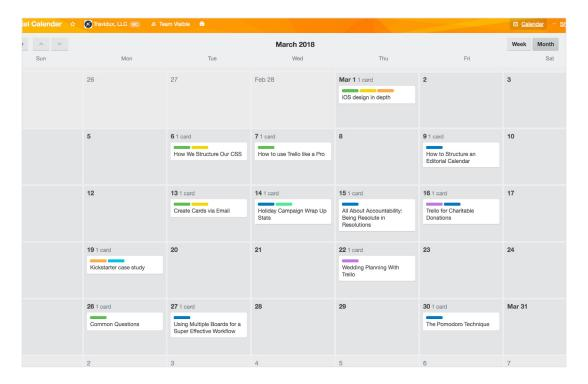
But if you combine a work management tool – like Trello –
with powerful integrations, navigating a scattered
workforce becomes a lot less complicated.

Here are the 10 most popular Trello integrations – or "Power-Ups," – that hybrid enterprises, like yours, can use to keep employees connected:

#### 1. Calendar

Mapping out deadlines on important projects was difficult enough in person. Factor in employees working in different time zones, and scheduling deadlines can seem next to impossible.

The Trello Calendar Power-Up gives managers the perspective and control they need to keep projects on track.



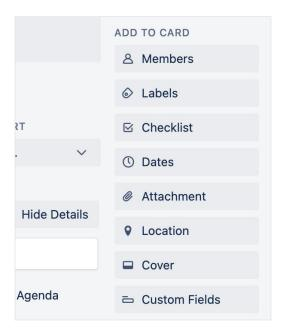
Managers can use the Calendar Power-Up to view and plan out tasks by week or month.

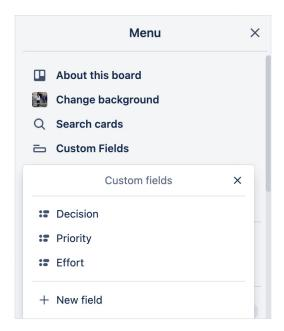
With this integration, team leads can see and manage cards with set due dates by week or month in a designated calendar view. If due dates change or priorities shift, managers can drag and drop cards in the calendar as needed. And as work is completed, employees can mark due dates as done so their team leads can view all finished tasks at a glance. Each board also has an iCalendar link to export calendars to the third-party calendar application your organization uses.

With this Power-Up, managers can keep their employees updated at all times on when their work is due – even if they miss an in-office meeting or update.

#### 2. Custom Fields

In a hybrid workplace, there may be communication about projects between in-person employees that remote team members miss. Give every employee the details and context they need to complete their work with Custom Fields on Trello.





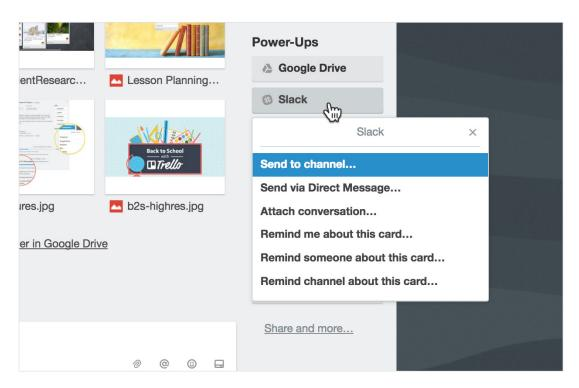
Custom Fields allow organizations to tailor Trello cards to team needs.

Custom Fields used to be an integration but is now a core feature in Trello's offerings. It allows for customizable fields within Trello cards – including priority level, the amount of effort required for tasks, stakeholders, and more – that display on both sides of the cards.

With this feature, team members will always know what project to prioritize, how much time it'll take to complete, and who to contact with questions and updates. Even if employees aren't in the office, they'll have everything they need to know to do their work efficiently – without having to wait for their manager to respond to an email or message.

#### 3. Slack

When teams are dispersed, it's easy for ideas and tasks to get scattered, too. Slack's integration with Trello brings communication into one place, so in-office and remote employees can stay in sync.

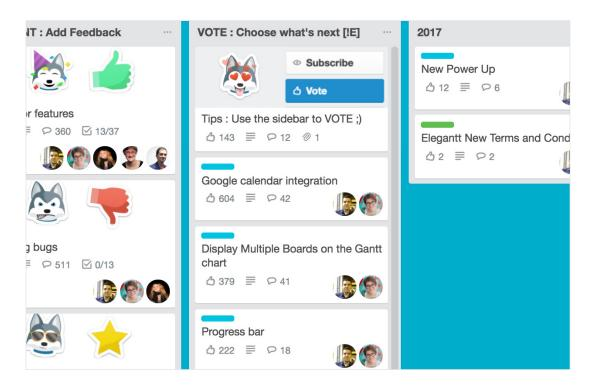


The Trello integration with Slack lets teams work and communicate from a central location

Trello's Slack Power-Up lets team members share Trello cards to Slack channels or messages. They can set up automatic notifications on Slack channels for Trello board, list, or card activity, and send Slack reminders on Trello items to themselves or others on Slack. Employees can also convert ideas communicated over Slack into Trello tasks by connecting conversations to their respective cards.

# 4. Voting

Finding a meeting time that works for both in-office and remote team members is difficult, to say the least. Instead of always relying on meetings, team leads can collect input and make informed decisions with the Trello Voting Power-Up.



Eliminate the need for more decision-making meetings with the Voting Power-Up

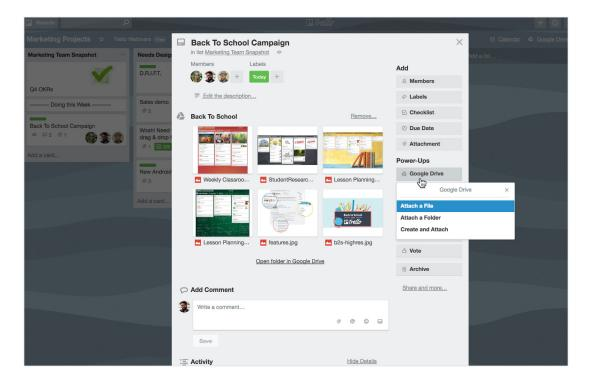
With the Voting integration, team members and stakeholders can vote on anything – from the direction of a project to what makes it next into a team's workload. The numbers of votes are showcased in the front of the cards, and the employee overseeing the vote will see how everyone voted to follow up accordingly.

This feature can mean one fewer meeting to coordinate and attend. The votes will tell project and team leads everything they need to know about what tasks to prioritize next.

An added bonus to this Power-Up is that it can support team-building or culture-based initiatives by enabling a vote on things like team names or topics for All-Hands meetings. This keeps all your employees engaged – even if they don't work from the office.

# 5. Google Drive

Most tasks have corresponding files that team members and stakeholders are working from. Make documents and folders simpler for your employees to access with Trello's Google Drive integration.

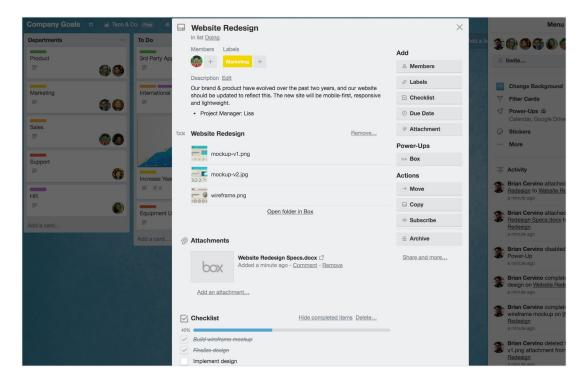


Share and create documents on Trello with the Google Drive integration.

This Power-Up brings Google Drive to your teams' Trello boards, so they can work from one place. With the Google Drive integration, users can search for relevant folders and files and attach them to corresponding Trello cards. They can also create new Google Drive documents for cards – including documents, sheets, drawings, slides, and folders – right from Trello.

#### 6. Box

Online file storage is a likely tool in your company's tech stack, especially if you have a mix of remote and in-office employees. If Box is your organization's preferred online file storage provider, Trello has just the integration for you.

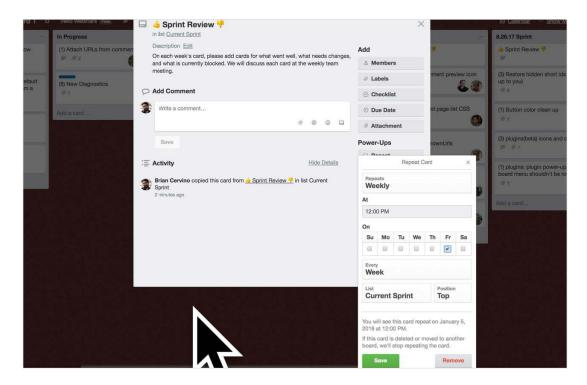


Attach files from Box to Trello cards as needed with the Box Power-Up.

With the Box Power-Up, team members can select and add Box files and folders to applicable Trello cards. Employees can preview Box document contents from Trello cards, so they have quick access to just the files they need to complete project tasks.

# 7. Card Repeater

Instead of manually creating and reassigning cards for recurring tasks, managers can use Trello's Card Repeater Power-Up.

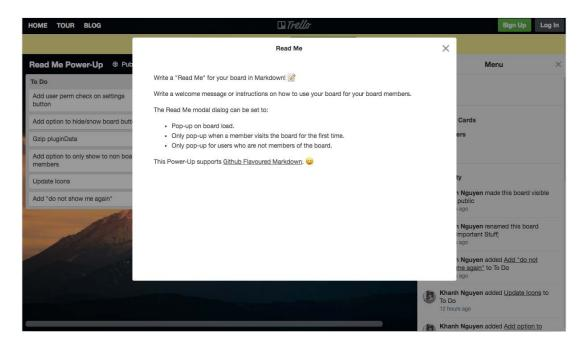


Automate card creation for recurring tasks on Trello using the Card Repeater Power-Up.

Card Repeater automatically creates new Trello cards on repeating tasks based on schedules managers set – whether that is daily, weekly, monthly, or even annually. This Power-Up is perfect for monthly reporting or making weekly progress on professional development training. It saves managers time, so they can focus on high-priority tasks and set their hybrid team up for success.

#### 8. Read Me

New users – including new hires, stakeholders, contractors, and more – will inevitably need access to the tools your team uses to collaborate on projects. The Read Me Power-Up makes it easy for people to dive into the processes you have in place on Trello without in-person guidance.

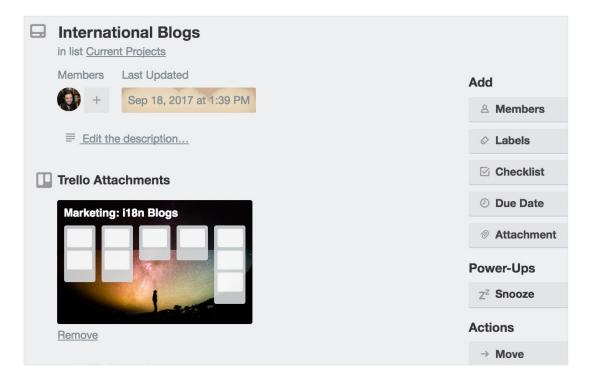


Welcome new users to your Trello workspace with the Read Me Power-Up.

Read Me allows for customizable welcome messages or instruction pop-ups on your Trello boards for new members. These pop-ups will only generate when a member first uses the board and when non-member users access the board. They'll have all the information they need to get started whether they're in the office or not – no meetings necessary.

### 9. Card Aging

Sometimes, projects inadvertently fall to the back burner as new higherpriority work creeps in. Help managers track these tasks with ease using the Trello Card Aging integration.

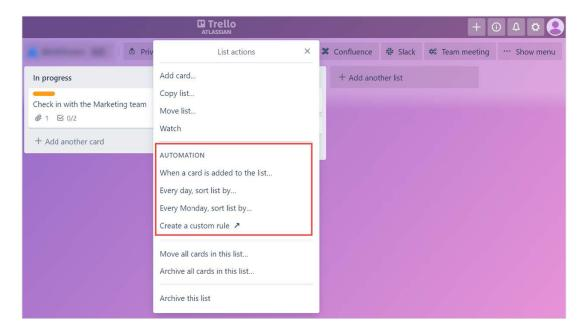


The Card Aging Power-Up helps team leads keep track of Trello cards with no activity.

With the Trello Card Aging Power-Up, cards will fade (or tear and yellow with Pirate mode) when there isn't any activity on them. This fading will start happening after one week of inactivity, continue again at two weeks, and conclude at four weeks. Once cards are updated, they'll return to their normal appearance. Managers can easily scan card colors to see which tasks haven't been worked on and reassign, update, or archive cards as needed.

#### 10. Butler

With so much to do and so little time, managers can struggle to keep projects moving forward. Automation can make all the difference in completing necessary tasks. Butler enables no-code automation on Trello to maintain continuous progress on projects. No longer a Power-Up, Butler is now a feature since enterprises depend on the tool so much.



Set up no-code automation on Trello via Butler to save time

Managers can establish rules, buttons, and commands via Butler to automate actions – including moving cards, adding members, setting due dates, adding tasks, and more. Thanks to this automation, managers have more time to spend on other team management needs that require their focus.

#### And the runners-up are ...

While not in the top 10, the following integrations are close runners-up and must-haves for your hybrid enterprise:

- GitHub: Facilitate processes for software developers by integrating
   GitHub on Trello. Team members can tackle pull requests, code issues,
   and more from GitHub as they are added to corresponding cards.
- Giphy: Integrate some fun GIFs into your Trello work processes and communication to keep workplace culture strong, despite the physical distance between employees.
- Confluence Cloud: Connect Confluence pages from across your organization to related cards, so users have all the context they need – including meeting notes, project templates, and more – to work on assignments.

# Maximize the potential of your hybrid workforce with Trello integrations

Trello's wide range of integrations opens up infinite possibilities for your hybrid team to collaborate, innovate, and create together. Ready to see what they can do for your enterprise?

Contact your Atlassian Solution Partner for a demo of Trello Enterprise and to transform how your organization works together.

